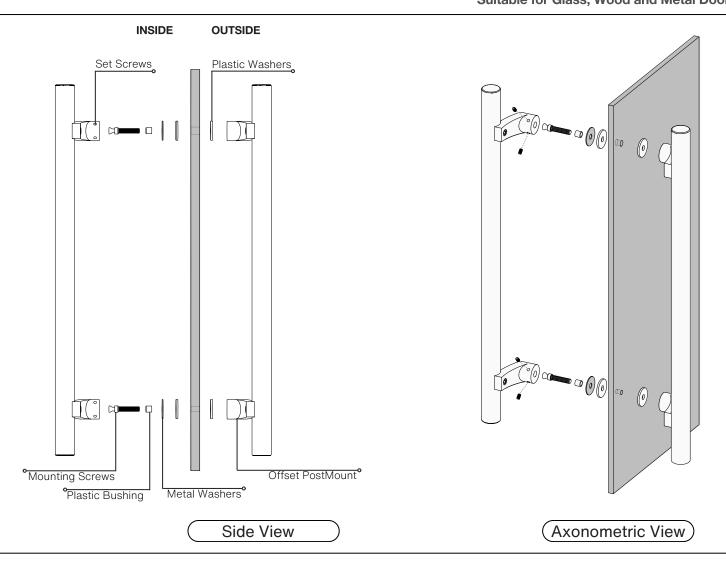
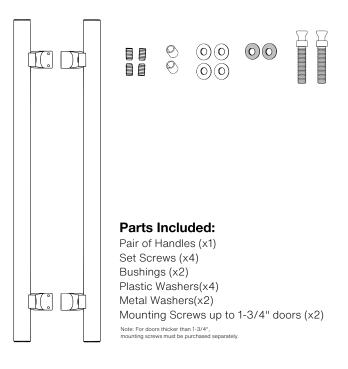
Solid Beech Wood Grip in a Natural Finish
Stainless Steel Posts
Back to Back
Suitable for Glass, Wood and Metal Doors



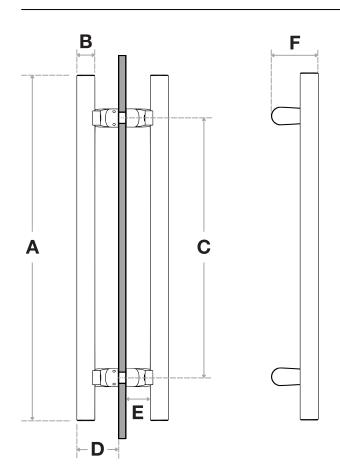






Pro-Line Series™

Solid Beech Wood Grip in a Natural Finish
Stainless Steel Posts
Back to Back
Suitable for Glass, Wood and Metal Doors



Handle Length (A)	Diameter (B)	Center-to-Center (C)	Projection (D)	Clearance (E)	Width (F)
12"	1-1/4"	6"	2-7/8"	1-5/8"	3-1/4"
18"	1-1/4"	12"	2-7/8"	1-5/8"	3-1/4"
24"	1-1/4"	18"	2-7/8"	1-5/8"	3-1/4"
36"	1-1/4"	30"	2-7/8"	1-5/8"	3-1/4"
48"	1-1/4"	42"	2-7/8"	1-5/8"	3-1/4"

Side View

Front View

GRIP FINISHES (1):

Natural Wood = NAT

POSTS FINISHES (2):

T OOTO T INIONEO

Brushed Satin = S

Polished = P

Matte Black Board

Matte Black Powder Coated = B

Bronze Powder Coated = BR

Satin Brass = SB

OVERALL LENGTHS (3)

12" = **12** 18" = **18**

24" = **24**

36" = **36**

48" = **48**

DIAMETER (4)

1-1/4" = **1250**

For a complete SKU# add Grip Finish (1), Posts Finish (2), Overall length (3) and Diameter (4)

SH-PRO-316-OLPN-BEECH-

GRIP FINISH

ENDS FINISH OVERALL LENGTH

DIAMETER

DOOR TYPE

GLASS DOORS UP TO 3/4" WOOD & METAL DOORS UP TO 4-3/4"

HOLE SIZE DIAMETER

5/8"

5/16"

Not all Finishes, Lengths and Diameters are available in this style. For customization requests, please contact us at info@strongarhardware.com

