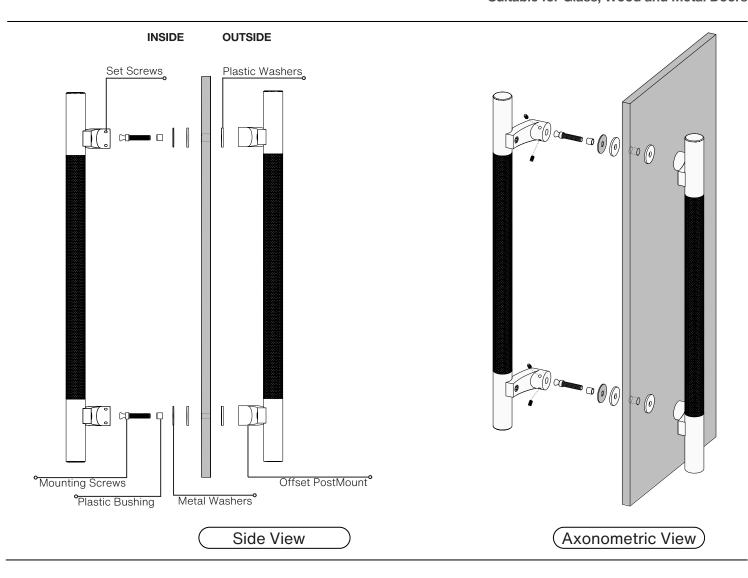
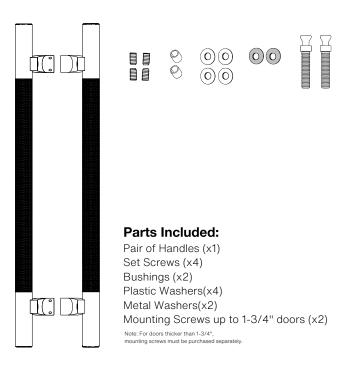
Pro-Line Knurled Series™

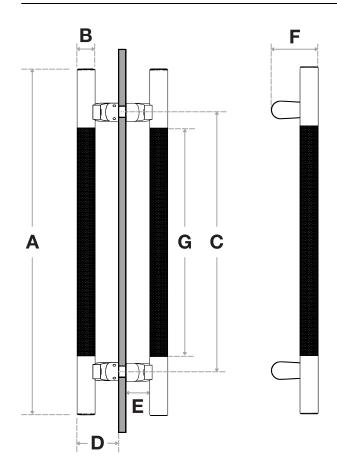
Back to Back Suitable for Glass, Wood and Metal Doors







Back to Back Suitable for Glass, Wood and Metal Doors



Handle Length (A)	Diameter (B)	Center-to-Center (C)	Projection (D)	Clearance (E)	Width (F)	Knurled (G)
12"	1-1/4"	6"	2-7/8"	1-5/8"	3-1/4"	4-3/4"
18"	1-1/4"	12"	2-7/8"	1-5/8"	3-1/4"	10-3/4"
24"	1-1/4"	18"	2-7/8"	1-5/8"	3-1/4"	16-3/4"
36"	1-1/4"	30"	2-7/8"	1-5/8"	3-1/4"	28-3/4"
48"	1-1/4"	42"	2-7/8"	1-5/8"	3-1/4"	40-3/4"
60"	1-1/4"	54"	2-7/8"	1-5/8"	3-1/4"	52-3/4"

Side View

Front View

FINISHES (1):

Brushed Satin = S Matte Black Powder Coated = B Satin Brass = SB

OVERALL LENGTHS (2)

12" = **12**18" = **18**24" = **24**36" = **36**48" = **48**60" = **60**

DIAMETER (3)

1-1/4" = 1250

For a complete SKU# add Finish (1), Overall length (2) and Diameter (3)

SH-PRO-316-OLPN-KNU- - - - DIAMETER

DOOR TYPE

GLASS DOORS
UP TO 3/4"

WOOD & METAL DOORS
UP TO 4-3/4"

HOLE SIZE
DIAMETER

5/8"

5/16"

Not all Finishes, Lengths and Diameters are available in this style.

For customization requests, please contact us at info@strongarhardware.com

