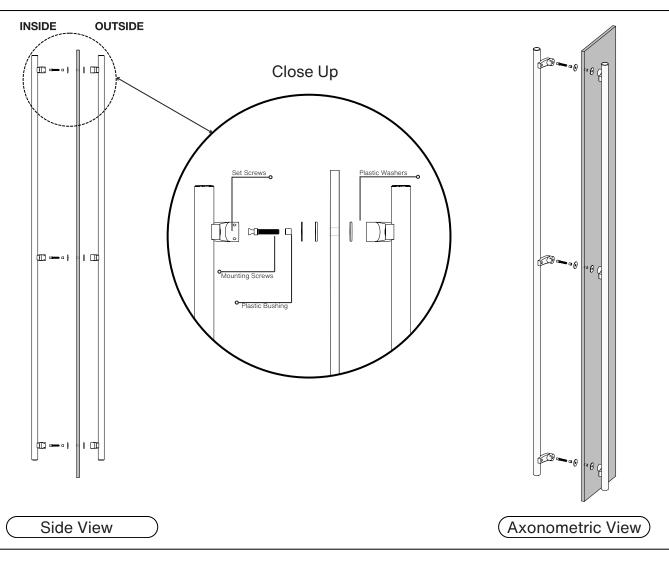

## **Pro-Line Series**<sup>™</sup>

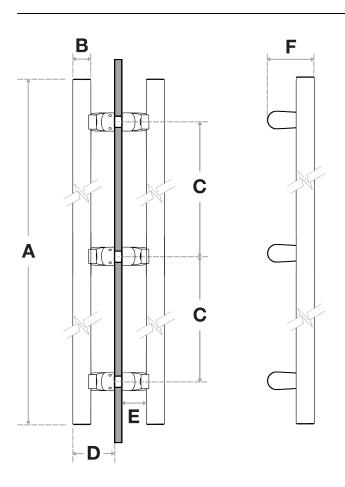
Back to Back Suitable for Glass, Wood and Metal Doors







Back to Back Suitable for Glass, Wood and Metal Doors



Handle Length (A)	Diameter (B)	Center-to-Center (C)	Projection (D)	Clearance (E)	Width (F)
84"	1-1/4"	39" + 39"	3"	1-3/4"	3-1/4"

Side View

Front View

## FINISHES (1): Brushed Satin = S Polished = P Matte Black Powder Coated = B Satin Brass = SB

For a complete SKU# add Finish (1), Overall length (2) and Diameter (3)

SH-PRO-316-OLPN-3P- - - - - DIAMETER

DOOR TYPE

GLASS DOORS
UP TO 3/4"

WOOD & METAL DOORS.
UP TO 4-3/4"

HOLE SIZE
DIAMETER

5/8"

5/16"

Not all Finishes, Lengths and Diameters are available in this style. For customization requests, please contact us at info@strongarhardware.com

