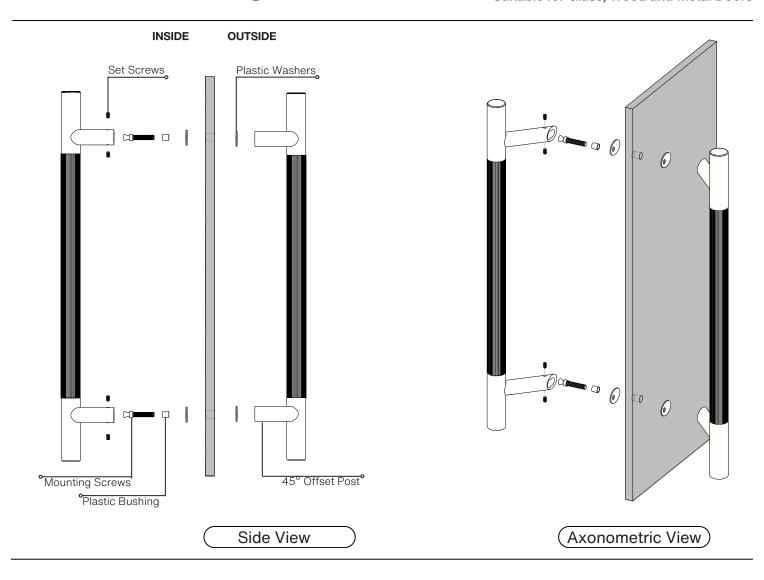
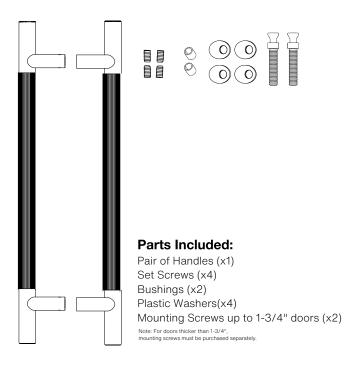
Back to Back Suitable for Glass, Wood and Metal Doors

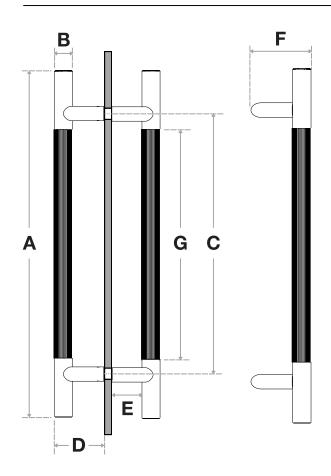






Pro-Line Designer Series™

Back to Back Suitable for Glass, Wood and Metal Doors



Handle Length (A)	Diameter (B)	Center-to-Center (C)	Projection (D)	Clearance (E)	Width (F)	Fluted (G)
12"	1-1/4"	6"	5-3/16"	3-1/8"	3-1/4"	4-3/4"
18"	1-1/4"	12"	5-3/16"	3-1/8"	3-1/4"	10-3/4"
24"	1-1/4"	18"	5-3/16"	3-1/8"	3-1/4"	16-3/4"
36"	1-1/4"	30"	5-3/16"	3-1/8"	3-1/4"	28-3/4"
48"	1-1/4"	42"	5-3/16"	3-1/8"	3-1/4"	40-3/4"
60"	1-1/4"	54"	5-3/16"	3-1/8"	3-1/4"	52-3/4"

Side View

Front View

GRIP FINISHES (1):

Brushed Satin = S Matte Black Powder Coated = B Satin Brass = SB

ENDS FINISHES (2):

Brushed Satin = S Polished = P Matte Black Powder Coated = B Satin Brass = SB

Matte White Powder Coated = W

OVERALL LENGTHS (3)

12" = **12** 18" = 1824" = **24** 36" = **36** 48" = **48** 60" = **60**

DIAMETER (4)

1-1/4" = 1250

For a complete SKU# add Grip Finish (1), Ends Finish (2), Overall length (3) and Diameter (4)

SH-PRO-316-OLP-D-FLU-

FINISH

GRIP

ENDS FINISH OVERALL LENGTH

DOOR TYPE

GLASS DOORS UP TO 3/4"

DIAMETER

HOLE SIZE

5/8"

WOOD & METAL DOORS UP TO 4-3/4" 5/16"

DIAMETER

Not all Finishes, Lengths and Diameters are available in this style. For customization requests, please contact us at info@strongarhardware.com

