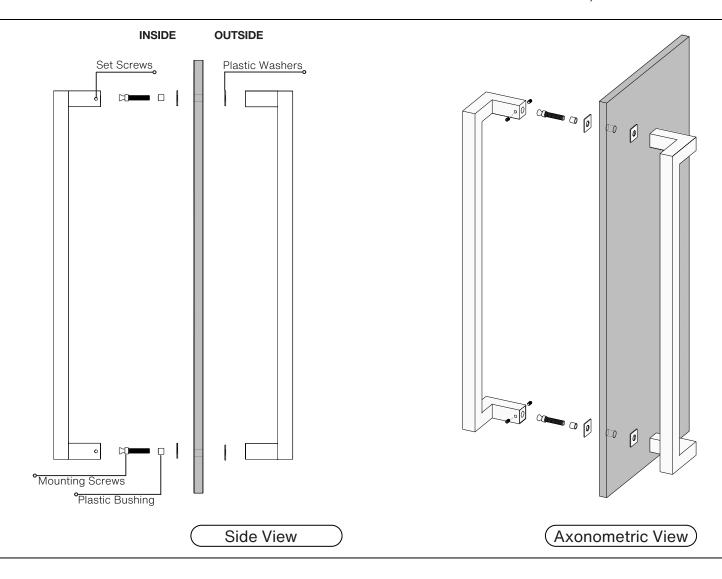
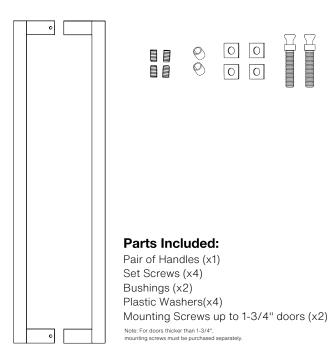
Pro-Line Square Series™

Back to Back Suitable for Glass, Wood and Metal Doors

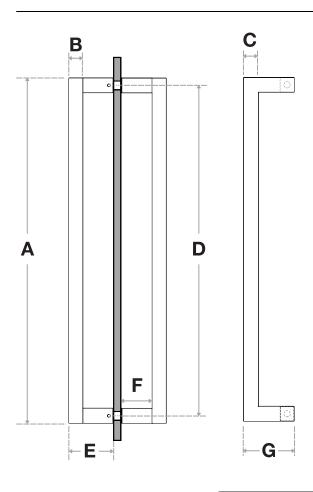






Pro-Line Square Series[™]

Back to Back Suitable for Glass, Wood and Metal Doors



Handle Length (A)	Side (B)	Front (C)	Center-to-Center (D)	Projection (E)	Clearance (F)	Wide (G)
11"	1"	1"	10"	3"	2"	3-1/8"
13"	1"	1"	12"	3"	2"	3-1/8"
19"	1"	1"	18"	3"	2"	3-1/8"
25"	1"	1"	24"	3"	2"	3-1/8"

Side View

Front View

FINISHES (1):



Brushed Satin = S



Matte Black Powder Coated = B

Satin Brass = SB

OVERALL LENGTHS (2)

11" = 11

13" = **13**

19" = **19**

25" = **25**

Cross-Section (3)

1" x 1" = 1010

For a complete **SKU#** add Finish (1), Overall length (2) and Cross-Section (3)

SH-PRO-316-OFS-

FINISH

OVERALL LENGTH

CROSS SECTION

DOOR TYPE GLASS DOORS
UP TO 3/4**

HOLE SIZE
DIAMETER 5/8"

WOOD & METAL DOORS UP TO 4-3/4"

5/16"

Not all Finishes, Lengths and Diameters are available in this style. For customization requests, please contact us at info@strongarhardware.com

